

2024 ONLINE APP USER GUIDE

Ordering Made Easy



Prepared By:

Mayflax Team



Mayflax ONLINE APP USER GUIDE

Online Account Registration:

Existing Customers	Page 1
New Customers	Page 2
Password Reset Guide	Page 3
Login to Mayflax Online App	Page 5
Product Search & Adding To Cart	Page 6
Carting Through Favourite List	Page 7
Viewing Cart	Page 8
Placing Order	Page 9
Reordering From Past Orders	Page 10
Editing / Cancelling Order	Page 11
Minimum Order Conditions	Page 13



ONLINE ACCOUNT REGISTRATION FOR EXISTING CUSTOMERS

A) SALES REP METHOD

- 1. Contact your local sales representative.
- 2. Make sure to provide your working purchaser email address.
- 3. Sales rep will relay the message to admin and admin will create account and send password reset link to your mail box.

B) DIRECT EMAIL METHOD

- 1. Please send email stating intentions to create mayflax online app account, your clinic name and branch, and working purchaser email address to info@mayflax.com.
- 2. The admin will then create a user on your behalf and then send the password reset email to your mailbox.





MAYFLAX ACCOUNT REGISTRATION FOR NEW CUSTOMERS

A) DIRECT EMAIL METHOD

- 1. Please send an email stating intentions to create mayflax account to info@mayflax.com.
- 2. Fill in the **Mayflax Registration Form**.
- 3. Depending on preference, we can also assign a local sales representative to visit your clinic.
- 4. Proceed with creating Mayflax Online App account.



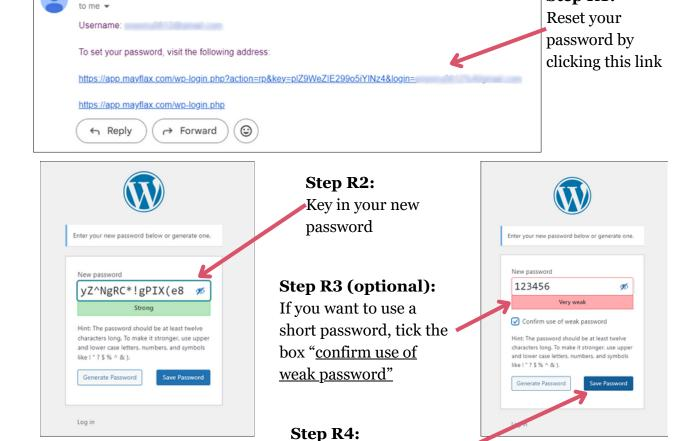


Step R1:

PASSWORD RESET GUIDE (INITIAL)

WordPress <info@mayflax.com>

Once you provide us with the working purchaser email address, we will create account for you and a password reset mail will be sent to your mail box.





Once confirmed, click

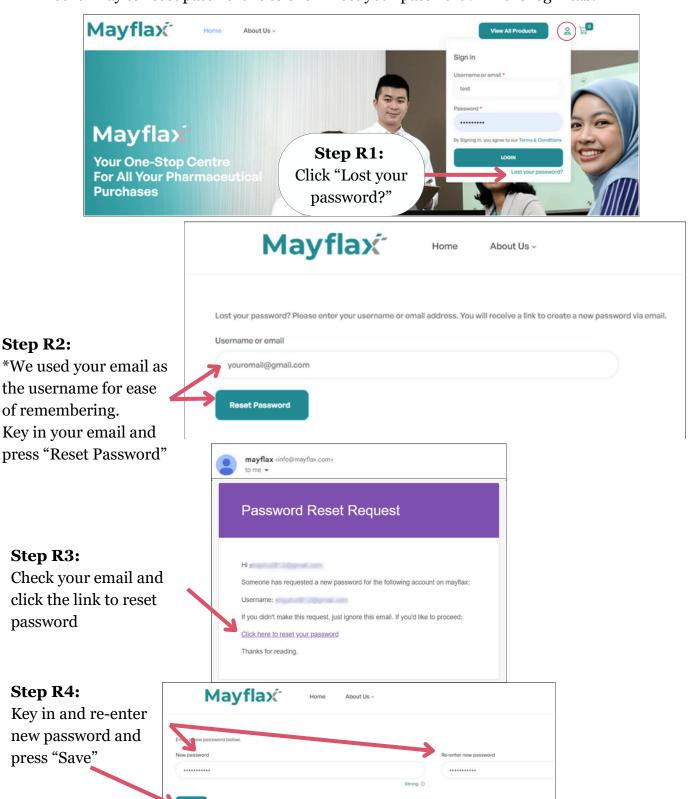
"Save Password"





PASSWORD RESET GUIDE (SELF)

Another way to reset password is to click "Lost your password?" in the login tab.



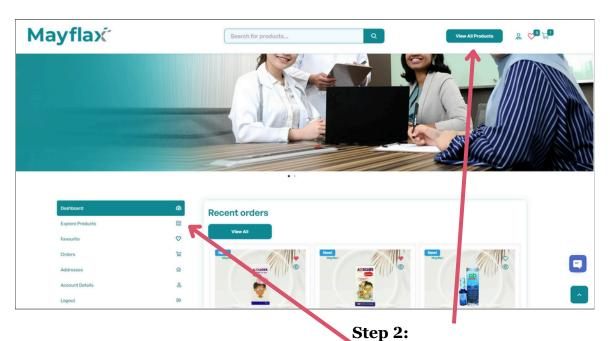




LOGIN TO APP.MAYFLAX.COM



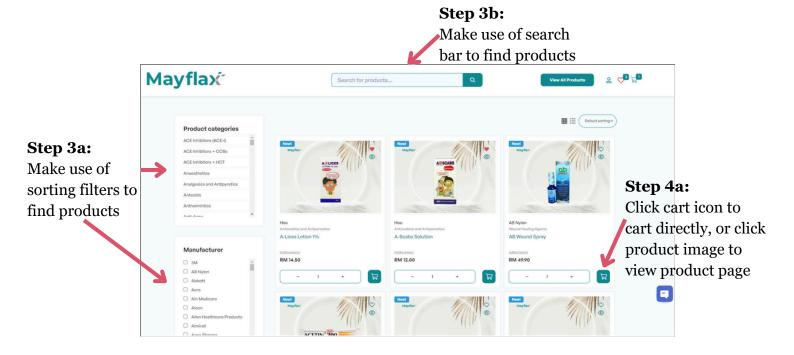
Step 1: Login Using Verified Account Username and Password

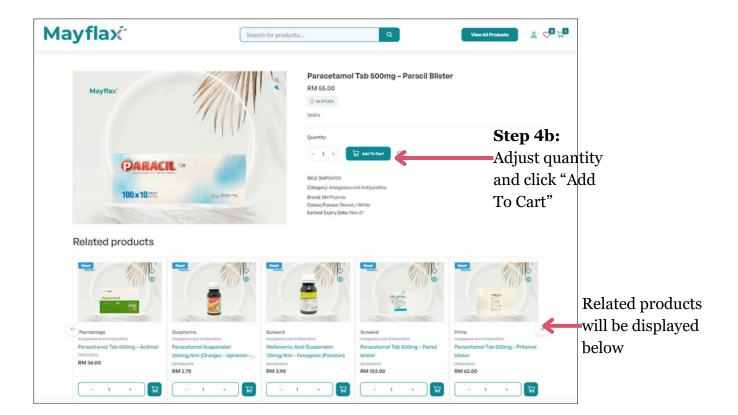


Click on "View All Products" or "Explore Products"



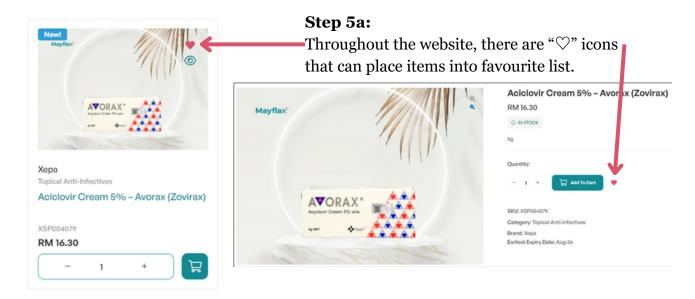
PRODUCT SEARCH & ADDING TO CART







ADDING TO CART THROUGH FAVOURITE LIST (OPTIONAL)



Step 5b: Click 'Favourite' or "♡" icon to access favourite page **Mayflax** Search for products. AB Wound Spray RM 49.90 8 April 22, 2024 B RM 6.00 0 April 22, 2024 8 RM 94.00 April 22, 2024 Aciclovir Tab 400mg - Virest (Zovirax) RM 55.60 April 22, 2024 RM 47,00 April 22, 2024

Step 5c:

Adjust your quantity and click "Add to Cart" button

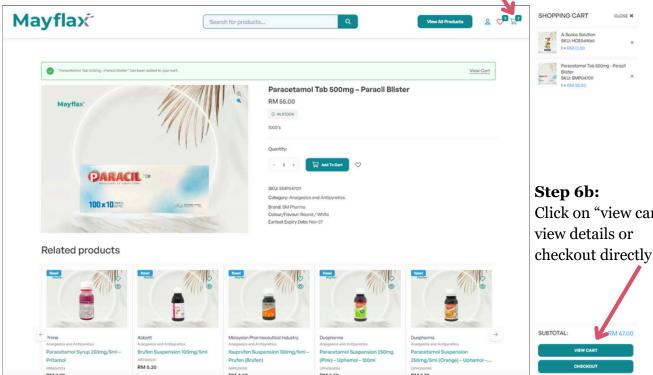




VIEWING ITEMS IN CART 🕽

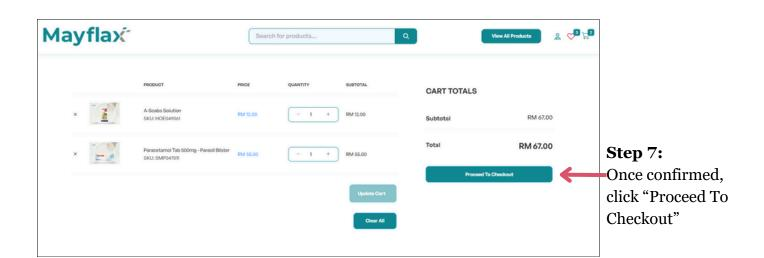
Step 6a:

Click the "cart" icon on top bar to view all selected products



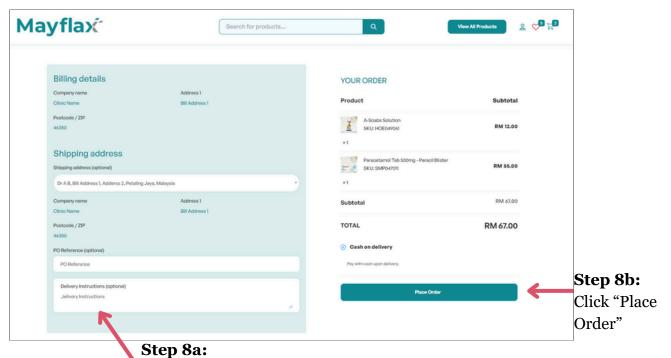
Click on "view cart" to view details or





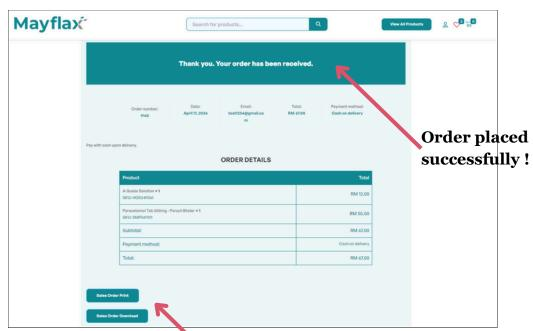


PLACING ORDER



Include purchase order reference or delivery

instructions (optional)



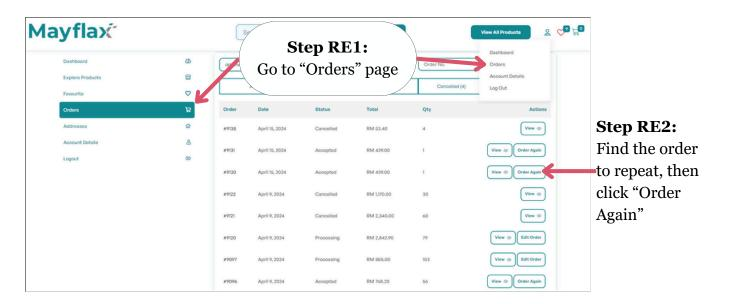
Customers can save a copy of the Sales Order for own reference.

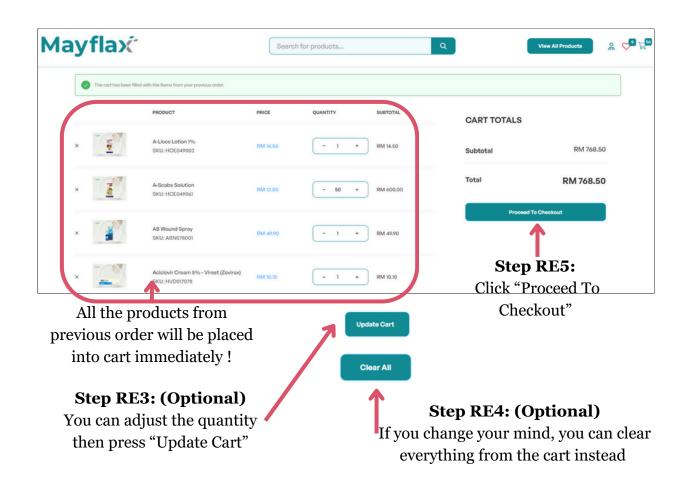
A copy will also be automatically emailed to you.





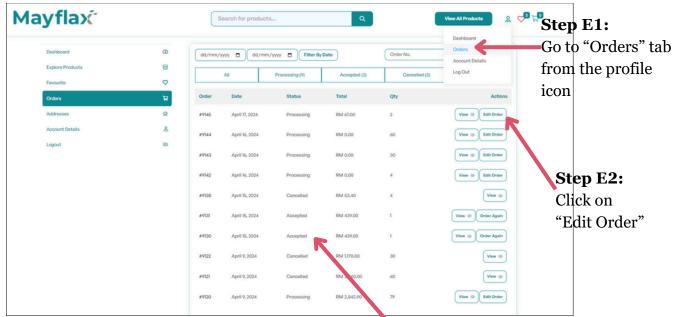
REORDERING FROM PAST ORDERS



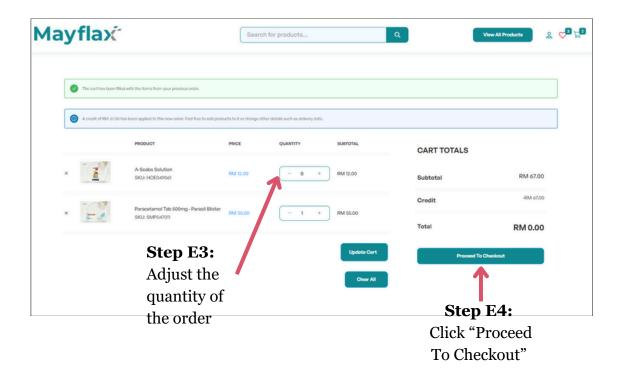




EDITING / CANCELLING ORDER



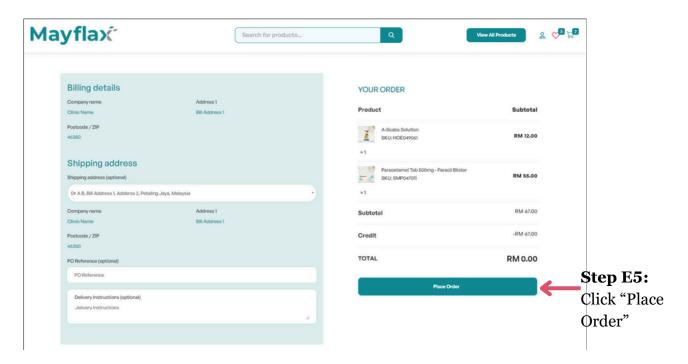
Orders can be edited / cancelled as long as the status is not 'accepted'

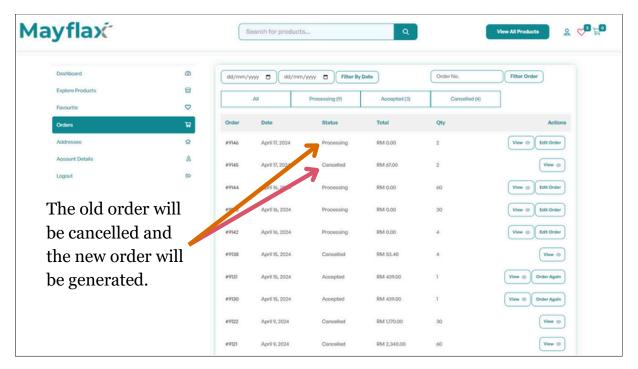






EDITING / CANCELLING ORDER







MINIMUM ORDER CONDITIONS

	IN KLANG VALLEY	OUTSIDE OF KLANG VALLEY
NO COLD CHAIN ITEMS	RM 250	RM 350 (Otherwise RM 20 delivery charges)
COLD CHAIN ITEMS	RM 250	RM 400 (Otherwise RM 25 delivery charges)



Any Inquiries?

Please Contact Local Sales Representative

or

Email To Us At info@mayflax.com



Prepared By: **Mayflax Team**

